Hadoop++: Making a Yellow Elephant Run Like a Cheetah (Without It Even Noticing)

Jens Dittrich*

Jorge-Arnulfo Quiané-Ruiz*

Alekh Jindal**

Yagiz Kargin•

Vinay Setty•

Jörg Schad*

 *Information Systems Group, Saarland University http://infosys.cs.uni-saarland.de
 *International Max Planck Research School for Computer Science http://www.imprs-cs.de/

ABSTRACT

MapReduce is a computing paradigm that has gained a lot of attention in recent years from industry and research. Unlike parallel DBMSs, MapReduce allows non-expert users to run complex analytical tasks over very large data sets on very large clusters and clouds. However, this comes at a price: MapReduce processes tasks in a scan-oriented fashion. Hence, the performance of Hadoop - an open-source implementation of MapReduce - often does not match the one of a well-configured parallel DBMS. In this paper we propose a new type of system named Hadoop++: it boosts task performance without changing the Hadoop framework at all (Hadoop does not even 'notice it'). To reach this goal, rather than changing a working system (Hadoop), we inject our technology at the right places through UDFs only and affect Hadoop from inside. This has three important consequences: First, Hadoop++ significantly outperforms Hadoop. Second, any future changes of Hadoop may directly be used with Hadoop++ without rewriting any glue code. Third, Hadoop++ does not need to change the Hadoop interface. Our experiments show the superiority of Hadoop++ over both Hadoop and HadoopDB for tasks related to indexing and join processing.

1. INTRODUCTION

1.1 Background

Over the past three years MapReduce has attained considerable interest from both the database and systems research community [7, 13, 23, 15, 16, 12, 3, 20, 8, 19, 22, 14, 4, 9, 6].

There is an ongoing debate on the advantages and disadvantages of MapReduce versus parallel DBMSs [1, 11]. Especially, the slow task execution times of MapReduce are frequently criticized. For instance, [16] showed that shared-nothing DBMSs outperform MapReduce by a large factor in a variety of tasks.

Recently, some DBMS vendors have started to integrate MapReduce front-ends into their systems including Aster, Greenplum, and

Copyright 2010 VLDB Endowment 2150-8097/10/09... \$ 10.00.

Vertica. However, these systems do not change the underlying execution system: they simply provide a MapReduce front-end to a DBMS. Thus these systems are still databases. The same holds for a recent proposal from VLDB 2009 [3]: *HadoopDB*. It combines techniques from DBMSs, Hive [20], and Hadoop. In summary, HadoopDB can be viewed as a data distribution framework to combine local DBMSs to form a *shared-nothing DBMS*. The results in [3] however show that HadoopDB improves task processing times of Hadoop by a large factor to match the ones of a sharednothing DBMS.

1.2 Research Challenge

The approach followed by HadoopDB has severe drawbacks. First, it forces users to use DBMSs. Installing and configuring a parallel DBMS, however, is a complex process and a reason why users moved away from DBMS in the first place [16]. Second, HadoopDB changes the interface to SQL. Again, one of the reasons of the popularity of MapReduce/Hadoop is the simplicity of its programming model. This is not true for HadoopDB. In fact, HadoopDB can be viewed as just another parallel DBMS. Third, HadoopDB locally uses ACID-compliant DBMS engines. However, only the indexing and join processing techniques of the local DBMSs are useful for read-only, MapReduce-style analysis. Fourth, HadoopDB requires deep changes to glue together the Hadoop and Hive frameworks. For instance, in HadoopDB local stores are replaced by local DBMSs. Furthermore, these DBMSs are created outside Hadoop's distributed file system thus superseding the distribution mechanism of Hadoop. We believe that managing these changes is non-trivial if any of the underlying Hadoop or Hive changes¹.

Consequently, the research challenge we tackle in this paper is as follows: is it possible to build a system that: (1) keeps the interface of MapReduce/Hadoop, (2) approaches parallel DBMSs in performance, and (3) does not change the underlying Hadoop framework?

1.3 Hadoop++

Overview. Our solution to this problem is a new type of system: *Hadoop++*. We show that in terms of query processing Hadoop++ matches and sometimes improves the query runtimes of HadoopDB. The beauty of our approach is that we achieve this *without changing the underlying Hadoop framework at all*, i.e. without using a SQL interface and without using local DBMSs as underlying engines. We believe that this non-intrusive approach

Permission to make digital or hard copies of all or part of this work for personal or classroom use is granted without fee provided that copies are not made or distributed for profit or commercial advantage and that copies bear this notice and the full citation on the first page. To copy otherwise, to republish, to post on servers or to redistribute to lists, requires prior specific permission and/or a fee. Articles from this volume were presented at The 36th International Conference on Very Large Data Bases, September 13-17, 2010, Singapore.

Proceedings of the VLDB Endowment, Vol. 3, No. 1

¹A simple example of this was the upgrade from Hadoop 0.19 to 0.20 which affected principal Hadoop APIs.

fits well with the simplicity philosophy of Hadoop.

Hadoop++ changes the internal layout of a *split* — a large horizontal partition of the data — and/or feeds Hadoop with appropriate UDFs. However, Hadoop++ does not change anything in the Hadoop framework.

Contributions. In this paper we make the following contributions:

(1.) The Hadoop Plan. We demonstrate that Hadoop is nothing but a hard-coded, operator-free, physical query execution plan where ten *User Defined Functions* block, split, itemize, mem, map, sh, cmp, grp, combine, and reduce are injected at predetermined places. We make Hadoop's hard-coded query processing pipeline explicit and represent it as a DB-style physical query execution plan (*The Hadoop Plan*). As a consequence, we are then able to reason on that plan. (Section 2)

(2.) Trojan Index. We provide a non-invasive, DBMSindependent indexing technique coined *Trojan Index*. A Trojan Index enriches logical input splits by bulkloaded read-optimized indexes. Trojan Indexes are created at data load time and thus have no penalty at query time. Notice, that in contrast to HadoopDB we neither change nor replace the Hadoop framework *at all* to integrate our index, i.e. the Hadoop framework is not aware of the Trojan Index. We achieve this by providing appropriate UDFs. (Section 3)

(3.) Trojan Join. We provide a non-invasive, DBMS-independent join technique coined *Trojan Join*. Trojan join allows us to copartition the data at data load time. Similarly to Trojan Indexes, Trojan Joins do neither require a DBMS nor SQL to do so. Trojan Index and Trojan Join may be combined to create arbitrarily indexed and co-partitioned data inside the same split. (Section 4)

(4.) Experimental comparison. To provide a fair experimental comparison, we implemented all Trojan-techniques on top of Hadoop and coin the result Hadoop++. We benchmark Hadoop++ against Hadoop as well as HadoopDB as proposed at VLDB 2009 [3]. As in [3] we used the benchmark from SIGMOD 2009 [16]. All experiments are run on Amazon's EC2 Cloud. Our results confirm that Hadoop++ outperforms Hadoop and even HadoopDB for index and join-based tasks. (Section 5)

In addition, Appendix A illustrates processing strategies systems for analytical data processing. Appendix B shows that MapReduce and DBMS have the same expressiveness, i.e. any MapReduce task may be run on a DBMS and vice-versa. Appendices C to E contain additional details and results of our experimental study.

2. HADOOP AS A PHYSICAL QUERY EX-ECUTION PLAN

In this section we examine how Hadoop computes a MapReduce task. We have analyzed Yahoo!'s Hadoop version 0.19. Note that Hadoop uses a *hard-coded* execution pipeline. No operator-model is used. However Hadoop's query execution strategy may be expressed as a physical operator DAG. To our knowledge, this paper is the first to do so in that detail and we term it *The Hadoop Plan*. Based on this we then reason on The Hadoop Plan.

2.1 The Hadoop Plan

The Hadoop Plan is shaped by three user-defined parameters M, R, and P setting the number of mappers, reducers, and data nodes, respectively [10]. An example for a plan with four mappers (M = 4), two reducers (R = 2), and four data nodes (P = 4) is shown in Figure 1. We observe, that The Hadoop Plan consists of a subplan L (\blacksquare) and P subplans H1–H4 (\blacksquare) which correspond to the initial *load phase (HDFS)* into Hadoop's distributed file sys-

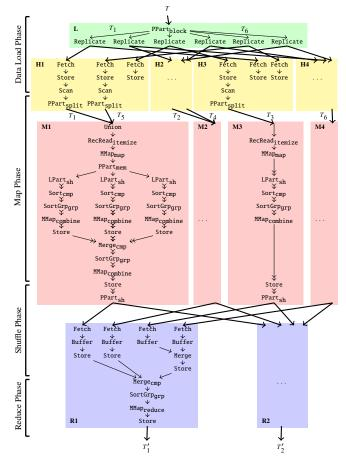


Figure 1: The Hadoop Plan: Hadoop's processing pipeline expressed as a physical query execution plan

tem. *M* determines the number of mapper subplans (-), whereas *R* determines the number of reducer subplans (-).

Let's analyze The Hadoop Plan in more detail:

Data Load Phase. To be able to run a MapReduce job, we first load the data into the distributed file system. This is done by partitioning the input *T* horizontally into disjoint subsets T_1, \ldots, T_b . See the physical partitioning operator PPart in subplan L. In the example b = 6, i.e. we obtain subsets T_1, \ldots, T_6 . These subsets are called *blocks*. The partitioning function block partitions the input *T* based on the block size. Each block is then replicated (Replicate). The default number of replicas used by Hadoop is 3, but this may be configured. For presentation reasons, in the example we replicate each block only once. The figure shows 4 different data nodes with subplans H1–H4. Replicas are stored on different nodes in the network (Fetch and Store). Hadoop tries to store replicas of the same block on different nodes.

Map Phase. In the map phase each map subplan M1–M4 reads a subset of the data called a *split*² from HDFS. A *split* is a logical concept typically comprising one or more blocks. This assignment is defined by UDF split. In the example, the split assigned to M1 consists of two blocks which may both be retrieved from subplan H1. Subplan M1 unions the input blocks T_1 and T_5 and breaks them into records (RecRead). The latter operator uses a UDF itemize that defines how a split is divided into items. Then subplan M1 calls map on each item and passes the output to a PPart operator. This operator divides the output into so-called *spills* based

²Not to be confused with *spills*. See below. We use the terminology introduced in [10].

on a partitioning UDF mem. By default mem creates spills of size 80% of the available main memory. Each spill is logically partitioned (LPart) into different regions containing data belonging to different reducers. For each tuple a shuffle UDF sh determines its reducer³. We use \rightarrow to visualize the logically partitioned stream. In the example — as we have only two reducers — the stream is partitioned into two substreams only. Each logical partition is then sorted (Sort) respecting the sort order defined by UDF cmp. After that the data is grouped (SortGrp) building groups as defined by UDF grp. For each group MMap⁴ calls UDF combine which prereduces the data [10]. The output is materialized on disk (Store). M1 shows a subplan processing three spill files. These spill files are then retrieved from disk and merged (Merge). Again, we apply SortGrp, MMap and combine. The result is stored back on disk (Store). Subplan M3 shows a variant where only a single spill file that fits into main memory is created. When compared to M1, M3 looks different. This asymmetry may occur if a mapper subplan (here: M3) consumes less input data and/or creates less output data than other subplans (here: M1). In this case all intermediate data may be kept in main memory in that subplan. In any case all output data will be completely materialized on local disk (Store).

Shuffle Phase. The shuffle phase redistributes data using a partitioning UDF sh. This is done as follows: each reducer subplan (R1 and R2 in the example) fetches the data from the mapper subplans, i.e. each reduce subplan has a Fetch operator for each mapper subplan. Hence, in this example we have $2 \times 4 = 8$ Fetch operators (see for instance R1). For each mapper subplan there is a PPart operator with R outgoing arrows \rightarrow . This means, the streams do not represent logical partitions anymore but are physically partitioned (see for instance M1). The reducer subplans retrieve the input files entirely from the mapper subplans and try to store them in main memory in a Buffer before continuing the plan. Note that the retrieval of the input to the reduce phase is entirely blocking. If the input data does not fit into main memory, those files will be stored on disk in the reducer subplans. For instance, in R1, the input data from M1 and M2 is buffered on disk, whereas the input from M3 and M4 is directly merged (Merge) and then stored. After that the input from M1 and M2 and the merged input from M3 and M4 is read from disk and merged. Note that if the input to a reducer is already locally available at the reducer node, Fetch may be skipped. This may only happen if the previous mapper subplan was executed on the same node. Also notice that PPart uses the same shuffle UDF sh as used inside a mapper subplan.

Reduce Phase. Only after a single output stream can be produced, the actual reduce phase starts. The result of the Merge is grouped (SortGrp) and for each group MMap calls reduce. Finally, the result is stored on disk (Store). The MapReduce framework does not provide a single result output file but keeps one output file per reducer. Thus the result of MapReduce is the union of those files. Notice that all UDFs are optional except map. In case reduce was not specified, the reduce and shuffle phases may be skipped.

2.2 Discussion

(1.) In general, by using a hard-coded, operator-free, queryexecution pipeline, Hadoop makes it impossible to use other more efficient plans (possibly computed depending on current workload, data distribution, etc.)

(2.) At the mapper side, a full-table scan is used as the only access method on the input data. No index access is provided.

(3.) Grouping is implemented by sorting.

(4.) Several MMap operators executing combine() functions (which usually perform the same as a reduce() function [10]) are inserted into the merge tree. This is an implementation of *early duplicate removal and aggregation* [5, 21]. For merges with less than three input spills no early aggregation is performed.

(5.) The Hadoop Plan is highly customizable by exchanging one of the ten UDFs block, split, itemize, mem, map, sh, cmp, grp, combine, and reduce.

In summary, one could consider The Hadoop Plan a distributed external merge sort where the run (=spill) generation and first level merge is executed in the mapper subplan. Higher level and final merges are executed in the reducer subplans. The sort operation is mainly performed to be able to do a sort-based grouping — but this *interesting order* may also be exploited for applications bulkloading indexes (e.g. inverted lists or B⁺-trees). The initial horizontal partitioning into disjoint, equally-sized subsets resembles the strategy followed by shared-nothing DBMSs: in a first phase, the different subsets can be processed fully independently. In a second phase, intermediate results are horizontally repartitioned among the different reducers and then merged into the final result sets.

3. TROJAN INDEX

The Hadoop Plan as shown in Figure 1 uses a Scan operator to read data from disk. Currently, Hadoop does not provide index access due to the lack of a priori knowledge of schema and the MapReduce jobs being executed. In contrast, DBMSs require users to specify the schema; indexes may then be added on demand. However, if we know the schema and the anticipated MapReduce jobs, we may create appropriate indexes in Hadoop as well.

Trojan Index is our solution to integrate indexing capability into Hadoop. The salient features of our approach are as follows:

(1.) *No External Library or Engine*: Trojan Index integrates indexing capability natively into Hadoop without imposing a distributed SQL-query engine on top of it.

(2.) *Non-Invasive*: We do not change the existing Hadoop framework. Our index structure is implemented by providing the right UDFs.

(3.) *Optional Access Path*: Trojan Index provides an optional index access path which can be used for selective MapReduce jobs. The scan access path can still be used for other MapReduce jobs.

(4.) Seamless Splitting: Data indexing adds an index overhead (\sim 8MB for 1GB of indexed data) for each data split. The new logical split includes the data as well as the index. Our approach takes care of automatically splitting indexed data at *logical* split boundaries. Still data and indexes may be kept in different physical objects, e.g. if the index is not required for a particular task.

(5.) *Partial Index*: Trojan Index need not be built on the entire split; it can be built on any contiguous subset of the split as well. This is helpful when indexing one out of several relations, co-grouped in the same split.

(6.) *Multiple Indexes*: Several Trojan Indexes can be built on the same split. However, only one of them can be the primary index. During query processing, an appropriate index can be chosen for data access.

We illustrate the core idea of Trojan Index in Figure 2. For each split of data (SData T) a covering index (Trojan Index) is built. Additionally, a header (H) is added. It contains indexed data size, index size, first key, last key and number of records. Finally, a split footer (F) is used to identify the split boundary. A user can configure the split size (SData T) while loading the data. We

³By default MapReduce (and also Hadoop) implement UDF sh using a hash partitioning on the intermediate key [10].

⁴A multimap operator MMap maps one input item to zero, one, or many output item(s). See Appendix B.6 for details.

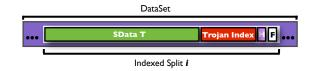


Figure 2: Indexed Data Layout

discuss the Trojan Index creation and subsequent query processing below.

3.1 **Index Creation**

Trojan Index is a covering index consisting of a sparse directory over the sorted split data. This directory is represented using a cache-conscious CSS-tree [17] with the leaf pointers pointing to pages inside the split. In MapReduce we can express our index creation operation for relation T over an attribute a_i as follows: INDEX.

$Index_{a_i}(T)$		$(map(key k, value v)) \mapsto$
		[(getSplitID() \oplus prj _{<i>a</i>_i} ($k \oplus v$), $k \oplus v$)]
	Ď	reduce(key <i>ik</i> , vset <i>ivs</i>) \mapsto
		$[(ivs \oplus indexBuilder_{a_i}(ivs))]$

Here, prj_{a_i} denotes a projection to attribute a_i and \oplus denotes that two attribute sets are concatenated to a new schema. Figure 3(a)shows the MapReduce plan corresponding to the indexing operation defined above. The distributed file system stores the data for Relation T. The MapReduce client partitions the Relation T into splits as shown in the figure. The itemize.next() function reads {offset, record}-pairs and the map emits {splitID+a, record} as the intermediate key-value pair. Here splitID+a is a composite key concatenating the split ID (function getSplitID()) and the index attribute; record is a value containing all attributes of the record.

We need to re-partition the composite keys emitted from the mappers such that the reducers receive almost the same amount of data. We do this by supplying a hash partitioning function (UDF sh in The Hadoop Plan) that re-partitions records by hashing only on the split identifier portion of the composite key.

$$sh(key k, value v, int numPartitions) \mapsto k.splitID \% numPartitions$$
 (1)

To construct a clustered Trojan Index, the data needs to be sorted on the index attribute a. For this we exploit the interesting orders created by the MapReduce framework [10]. This is faster than performing a local sort at the reducers. To do so, we provide a UDF cmp instructing MapReduce to sort records by considering only the second part (the index attribute *a*) of the composite key.

$$cmp(key k1, key k2) \mapsto compare(k1.a, k2.a)$$

Since we are building Trojan Index per split, we need to preserve the split in each reducer call. For this we provide a grouping function (UDF grp) that groups tuples based on the split identifier portion of the composite key.

$$grp(key k1, key k2) \mapsto compare(k1.splitID, k2.splitID)$$
 (2)

reduce, shown in Figure 3(a), has a local indexBuilder function. which builds the Trojan Index on the index attribute of the sorted data. reduce emits the set of values concatenated with the Trojan Index, index header, and split footer. The output data is stored on the distributed file system.

Ouery Processing 3.2

Consider a query q referencing an indexed dataset T. We identify the split boundaries using footer F and create a map task for

Algorithm 1: Trojan Index/Trojan Join split UDF

- Input · JobConf job Int numSplits Output: logical data splits 1 FileSplit [] splits;
- File [] files = GetFiles(job); 2
- 3 foreach file in files do
- 4 Path path = file.getPath();
- 5 InputStream in = GetInputStream(path);
- 6 Long offset = file.getLength();
- 7 while offset > 0 do 8
 - in.seek(offset-FOOTER_SIZE); Footer footer = ReadFooter(in);
 - Long splitSize = footer.getSplitSize();
 - offset -= (splitSize + FOOTER_SIZE);
 - BlockLocations blocks = GetBlockLocations(path, offset);
- 12 13 FileSplit newSplit = CreateSplit(path, offset, splitSize, blocks);
 - splits.add(newSplit);
- 15 end

16 end

9

10

11

14

17 return splits:

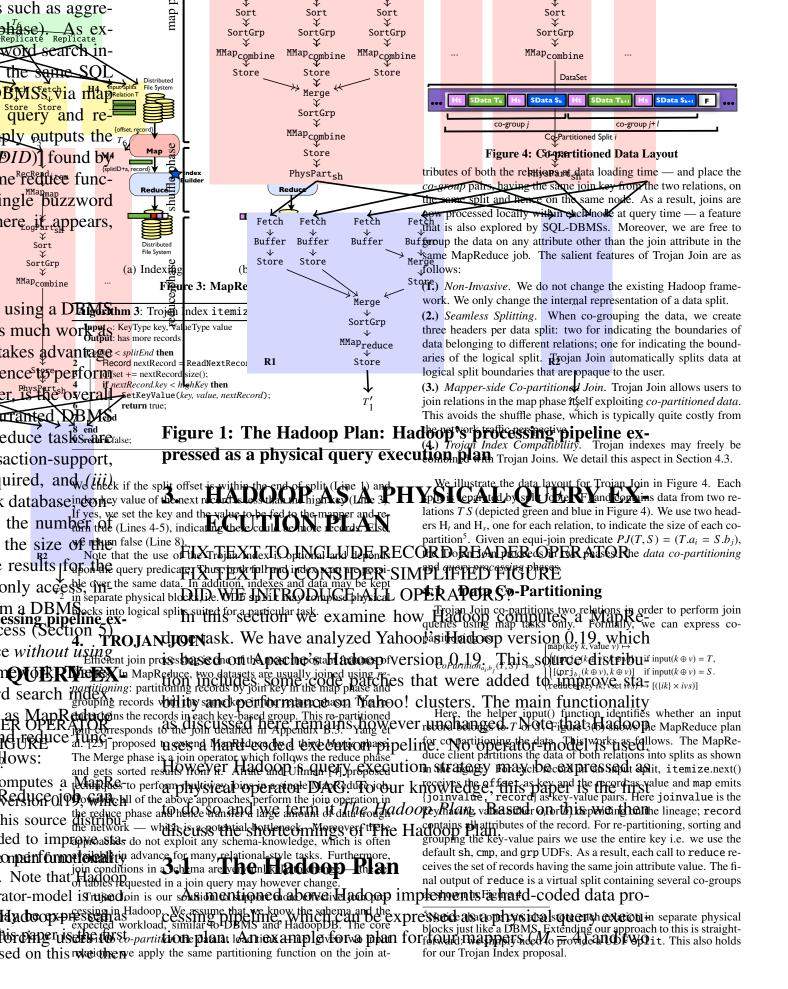
Algorithm 2:	Trojan	Index	itemize	.initialize	UDF
--------------	--------	-------	---------	-------------	-----

- Input: FileSplit split, JobConf job
- Global FileSplit split = split;
- 2 Key lowKey = job.getLowKey();
- 3 Global Key highKey = job.getHighKey();
- 4 Int splitStart = split.getStart();
- 5 Global Int splitEnd = split.getEnd();
- Header h = ReadHeader(*split*); 6
- 7 Overlap type = h.get0verlapType(*lowKey*,*highKey*);
- 8 Global Int offset;
- 9 if type == LEFT_CONTAINED or type == FULL_CONTAINED or type == POINT_CONTAINED then
- 10 Index i = ReadIndex(split);
- 11 offset = splitStart + i.lookup(lowKey);
- 12 else if type == RIGHT_CONTAINED or type == SPAN then
- 13 offset = splitStart;
- 14 else 15
- // NOT_CONTAINED, skip the split; 16 offset = splitEnd;
- 17 end

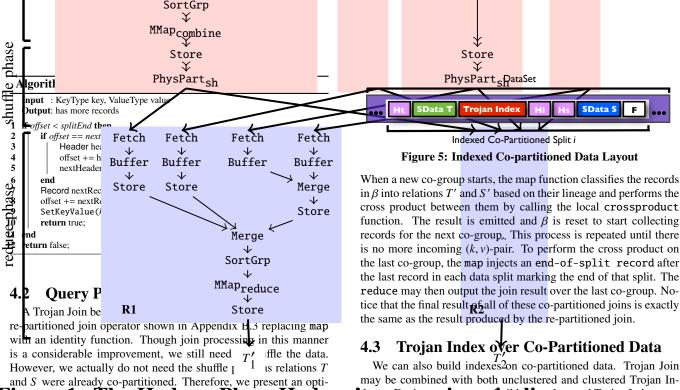
18 Seek(offset);

each split. Algorithm 1 shows the split UDF that we provide for creating the splits. For a given job, we retrieve and iterate over all data files (Lines 2-3). For each file we retrieve its path and the input stream (Lines 4-5). The input stream is used to seek and read the split footers, i.e. we do not scan the entire data here. We start looking for footers from the end (Lines 6-8) and retrieve the split size from them (Lines 9-10). We set the offset to the beginning of the split (Line 11) and use it to retrieve block locations (Line 12) and to create a logical split (Line 13). We add the newly created split to the list of logical splits (Line 14) and repeat the process until all footers in all files have been read. Finally, we return the list of logical splits (Line 17).

Algorithm 2 shows the itemize UDF that we provide for index scan. We read the low and the high selection keys (Lines 1-2) from the job configuration and the split boundary offsets (Lines 3-4) from the split configuration. Thereafter, we first read the index header (Line 5) and evaluate the overlap type (Line 6) i.e. the portion of the split data relevant to the query. Only if the split contains the low key (Line 8), we read the index (Line 9) and compute the low key offset within the split (Line 10). Otherwise, if the split contains the high key or the selection range spans the split (Line 11), we set the offset to the beginning of the split (Line 12); else we skip the split entirely (Lines 13-15). Finally, we seek the offset within the split (Line 17) to start reading data record by record. Algorithm 3 shows the method to get the next record from the data split.



ard-coded data prosical query execu-



Figureal of the Hadoop Plan Hadoop a reduce. Hence, Hadoop++ may skip both the shuffle and the any attribute without changing the co-grouped data layout. Alterna-pressede as a physical jouery concerned by prany e can build a clustered Trojan Index by internally sorting

set $\beta = \emptyset$; key lk = null; ap(key k, value v)

3. $(k \lor v), \oplus v \downarrow (k \lor v) \notin A^{\wedge}$ if $\operatorname{input}(k \oplus v) = T$, $\beta \wedge \text{ if input}(k \oplus v) = S$ $\operatorname{FIX}^{T \bowtie_{PJ(T,S)}}$ TQ INCLUDE RECORD R O CONSIDER SIMPLIF partition. In addition, a clustered Trojan Index and its header (H_i) FIX $F_{d=point}^{p}$ RODUCE ALL OPERATION Store Store the indexed relation (T) in the split. At query time, we supply the UDF itemize function as before. However, we set DID

In this duce task id Weinhave in alyzed state of this, we supply a supply issbased the merapache is a Hadoop the rise of 0519 Experiments distribualso supply a UDF itemize that allows mappers to skip headers the next key-value pairs ('items'). Here offset, splitEnd, and the next key-value pairs ('items'). Here offset, splitEnd, and the next key-value pairs ('items'). the next key-value pairs ('items'). Here offset, splitEnd, and ing Irojan Index and Irojan Join) and compare it with Hadoop bheldyr and bperformation of the next key-value pairs ('items'). Here offset, splitEnd, and the tion (similar to Algorithm 2). We check if the split offset is con-a Sained Schussphi (Line F) of yts, we check if the split offset is con-that we can reach similar or better performance than Hadoop and a Sained Schussphi (Line F) of yts, we check if the current verse unchanged with often that better better performance than Hadoop and a Sained Schussphi (Line F) of yts, we check if the current verse unchanged with often that better better performance than Hadoop and a Sained Schussphi (Line F) of yts, we check if the current verse is con-However infittating there could be more records in the strategy may be expressed as offset is not within the end of split, we return false (Line 12). records belonging to the same co-group i.e. the same join attribut the next co-group in the data. Here, we make two assumptions: first, records with the same join attribute value arrive contiguously, **3**wh ch is realister accetter along appo-group (scord, in contrast to previous MapReduce jobs, the map function maintains

sexprocessing approximation of the sext Trojan Index over any attribute without changing the co-grouped data layout. Alternathe co-partitioned data based on the index attribute. The internal sorting process is required only when the index attribute is differxam \mathbf{x} **v** systeme relations T and DOOP, AS A PHYSICare opertitioned and support Revealing to south a clustered Trojan Index over a given attribute of relation T. To achieve this, we run the indexing MapReduce job as described in Section 3.1. This job sorts the records from T based on the index attribute and stores sulting data layout is ilthe and ER 50 ChepR is sparate by a split footer (F) and section we examine how Hade constructor provide index scan. Adapting Trojan Join processing for indexed

that Hadoop++ still inherits Hadoop's fault-tolerance performance. No operator-model is used.

a This indicate at the or of the starts by initializing a co-group virtual cores), 7.5 GB of main memory, 850 GB of disk storage and tovid de sot and aw chterin i the The Il Hadoop Plans 6 Basedronnut Fisor & Chterushout our performance study we realized that performance on EC2 may vary. We discuss diftenshort commage of the nein had oopard and is variance in detail in an accompanying paper [18]. Here we executed each of the tasks three times and report the average of the trials. We discard these assumptions to evaluate fault-tolerance in §5.3. We report only those trial results where all nodes are available and operating correctly. To factor out variance, we also ran the a state (β, lk) to identify the co-group boundaries within a split. AS mentioned above Hadoop implements a hard-coded data pro-

cessing pipeline, which can be expressed as a physical query execution plan. An example for a plan for four mappers (M = 4) and two parable results⁶. On EC2 we scale the number of virtual nodes: 10, 50, and 100. We compared the performance of Hadoop++ against Hadoop and HadoopDB. We used Hadoop 0.19.1 running on Java 1.6 for all these three systems. We evaluated two variants of Hadoop++ that only differ in the size of the input splits (256 MB and 1 GB⁷). For HadoopDB, we created databases exactly as in [3]. Appendix D lists configuration details.

We used the benchmark and data generator proposed in [16] and used in the HadoopDB paper [3]. We selected those tasks relevant to indexing and join processing. For completeness, we also report results of the other tasks in Appendix E. The benchmark creates three tables: (1) *Documents* containing HTML documents, each of them having links to other pages following a Zipfian distribution. (2) *Rankings* containing references to *Documents*, (3) *UserVisits* referencing *Rankings*. Both *Rankings* and *UserVisits* contain several randomly generated attribute values. The sizes of *Rankings* and *UserVisits* are 1 GB (18M tuples) and 20 GB (155M tuples) per node, respectively. Please refer to [16] for details.

5.2 Analytical Tasks

5.2.1 Data Loading

As in [3] we show the times for loading UserVisits only; the time to load the small Rankings is negligible. Hadoop just copies UserVisits (20GB per node) from local hard disks into HDFS, while Hadoop++ and HadoopDB partition it by destinationURL and index it on visitDate. Figure 6(a) shows the load times for UserVisits. For Hadoop++ we show the different loading phases: The data loading into HDFS including conversion from textual to binary representation, followed by the co-partioning phase (§ 4.1), and index creation (§ 3.1). We observe that Hadoop++(256MB) has similar performance as HadoopDB; Hadoop++(1GB), however, is slightly slower. We believe this is because the loading process is CPUbound, thereby causing map tasks to slow down when processing large input splits. However, this difference is negligible, as these costs happen at data load time. This means these costs have to be paid only once. Users may then run an unlimited number of tasks against the data. The trade-off we observe is similar to the one seen in any DBMS: the more we invest at data load time, the more we might gain at query time. Thus, the more queries benefit from that initial investment, the higher the overall gain. Overall, we conclude that Hadoop++ scales well with the number of nodes.

5.2.2 Selection Task

This task performs a selection predicate on *pageRank* in *Rankings*. We use the same selectivity as in [3, 16], i.e. 36,000 tuples per node by setting the *pageRank* threshold to 10. The SQL queries and MapReduce jobs used for the selection task are described in Appendix C.1. For this task, we run two variants of HadoopDB similar to the authors of HadoopDB [3]. In the first variant, each node contains the entire 1 GB *Rankings* in a single local database. In the second variant each node contains twenty partitions of 50 MB each in separate local databases (HadoopDB Chunks). Figure 6(b) illustrates the selection task results for all systems. We observe that Hadoop++ outperforms Hadoop and HadoopDB Chunks by up to factor 7, and HadoopDB by up to factor 1.5. We also observe that Hadoop++(1GB) performs better than Hadoop++(256MB). This

is because Hadoop++(1GB) has much fewer map tasks to execute and hence less scheduling overhead. Furthermore, its index coverage is greater. This allows it to get more data at once. These results demonstrate the superiority of Hadoop++ over the other systems for selection tasks.

5.2.3 Join Task

This task computes the average *pageRank* of those pages visited by the *sourceIP* address that has generated the most *adRevenue* during the week of January 15-22, 2000. This task requires each system to read two different data sets (*Rankings* and *UserVisits*) and join them. The number of records in *UserVisits* that satisfy the selection predicate is ~134,000. The SQL queries and MapReduce jobs used to perform the join tasks are shown in Appendix C.2.

Figure 6(c) illustrates results for each system when performing this join task. Again, we observe that Hadoop++ outperforms Hadoop by up to factor 20. This is because Hadoop++ performs an index-scan over *UserVisits* to speed up the selection predicate and because *Rankings* and *UserVisits* were co-grouped at loading time. More importantly, our results show that Hadoop++(1GB) outperforms HadoopDB by up to factor 1.6. This is not the case for Hadoop++(256MB), because it has less relevant data per input split to join and more map tasks to process. Again, as discussed in §5.2.1, these gains are possible, as we trade query performance with additional effort at data load time, see Figure 6(a).

5.3 Fault-Tolerance

In this section we show results of two fault-tolerance experiment which are similar to the one done in [3]. We perform the *node failures* experiment as follows: we set the expiry interval, i.e. the maximum time between two heartbeats, to 60 seconds. We chose a node randomly and kill it after 50% percent of work progress. We perform the *straggler nodes* experiment as follows: we run a concurrent I/O-intensive process on a randomly chosen node so as to make it a straggler node. We define the slowdown as in [3], *slowdown* = $\frac{(n-f)}{n} * 100$, where *n* is the query execution time without failures and *f* is the execution time with a node failure. For both series of tests, we set HDFS replication to 2.

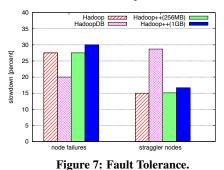


Figure 7 shows the results. As expected, we observe that Hadoop++(256MB) has the same performance as Hadoop. However, we can see that while increasing the size of input splits from 256 MB to 1 GB, Hadoop++ slows down. This is because Hadoop++(1GB) has 4 times more data to process per input split, and hence it takes more time to finish any lost task. Hence, we observe a natural trade-off between performance and fault-tolerance: By increasing the input split size, Hadoop++ has better performance but it is less fault-tolerant and vice-versa. We observe that Hadoop++ is slower than HadoopDB for the node failures experiments. This is because Hadoop++ needs to copy data from replica nodes while HadoopDB pushes work to replica nodes and thus requires less network traffic. For the straggler nodes experiment how-

⁶With a single exception: on the physical cluster for the selection task Hadoop++(1GB) was still faster than HadoopDB, but Hadoop++(256MB) was slightly slower than HadoopDB.

⁷Unfortunately, we could not use split sizes beyond 1GB due to a bug [2] in Hadoop's distributed file system. We believe however that runtimes using Trojan Join would improve even further.

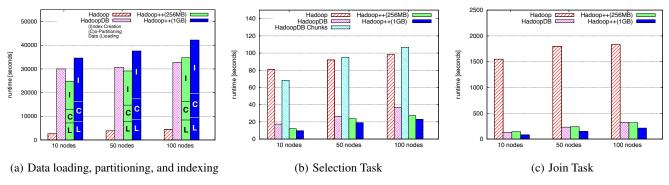


Figure 6: Benchmark Results related to Indexing and Join Processing

ever, Hadoop++ significantly outperforms HadoopDB. This is because HadoopDB sometimes pushes tasks to straggler nodes rather than replica nodes. This slows down its speculative execution.

6. DISCUSSION & CONCLUSION

This paper has proposed new index and join techniques: Trojan Index and Trojan Join, to improve runtimes of MapReduce jobs. Our techniques are non-invasive, i.e. they do to require us to change the underlying Hadoop framework. We simply need to provide appropriate user-defined functions (and not only the two functions map and reduce). The beauty of this approach is that we can incorporate such techniques to any Hadoop version with no effort. We exploited this during our experiments when moving from Hadoop 0.20.1 to Hadoop 0.19.0 (used by HadoopDB) for fairness reasons. We implemented our Trojan techniques on top of Hadoop and named the resulting system Hadoop++.

The experimental results demonstrate that Hadoop++ outperforms Hadoop. Furthermore, for tasks related to indexing and join processing Hadoop++ outperforms HadoopDB – without requiring a DBMS or deep changes in Hadoop's execution framework or interface. We also observe that as we increase the split size, Hadoop++ further improves for both selection and join tasks. This is because the index coverage also increases. Performance of faulttolerance, however, decreases with larger splits as it requires more time to recompute lost tasks. This symbolizes a tradeoff between runtime and fault tolerance of MapReduce jobs.

An important lesson learned from this paper is that most of the performance benefits stem from exploiting schema knowledge on the dataset and anticipating the query workload at *data load time*. Only if this schema knowledge is available, DBMSs, HadoopDB as well as Hadoop++ may improve over Hadoop. But again: there is no need to use a DBMS for this. Schema knowledge and anticipated query workload may be exploited in *any* data processing system.

In terms of Hadoop++'s interface we believe that we do not have to change the programming interface to SQL: standard MapReduce jobs — unaware of possible indexes and join conditions — may be analyzed [6] and then rewritten to use the Trojan techniques proposed in this paper.

Acknowledgments. We would like to thank all students of the MapReduce/PigLatin LAB at UdS (summer'09) for the fruitful discussions. Work partially supported by Saarbrücken Cluster of Excellence MMCI, UdS Graduate School for CS, and IMPRS CS.

7. REFERENCES

- Dbcolumn on MapReduce, http://databasecolumn.vertica.com /2008/01/mapreduce-a-major-step-back.html.
- [2] HDFS Bug, http://issues.apache.org/jira/browse/HDFS-96.
- [3] A. Abouzeid, K. Bajda-Pawlikowski, D. Abadi, A. Silberschatz, and A. Rasin. HadoopDB: An Architectural Hybrid of MapReduce and

DBMS Technologies for Analytical Workloads. PVLDB, 2(1), 2009.

- [4] F. Afrati and J. Ullman. Optimizing Joins in a Map-Reduce Environment. In *EDBT*, 2010.
- [5] D. Bitton and D. J. DeWitt. Duplicate Record Elimination in Large Data Files. *TODS*, 8(2), 1983.
- [6] M. J. Cafarella and C. Re. Relational Optimization for Data-Intensive Programs. In WebDB, 2010.
- [7] R. Chaiken et al. Scope: Easy and Efficient Parallel Processing of Massive Data Sets. PVLDB, 1(2), 2008.
- [8] J. Cohen, B. Dolan, M. Dunlap, J. Hellerstein, and C. Welton. Mad Skills: New Analysis Practices for Big Data. *PVLDB*, 2(2), 2009.
- [9] T. Condie, N. Conway, P. Alvaro, J. M. Hellerstein, K. Elmeleegy, and R. Sears. MapReduce Online. In NSDI, 2010.
- [10] J. Dean and S. Ghemawat. Mapreduce: Simplified Data Processing on Large Clusters. In OSDI, 2004.
- [11] J. Dean and S. Ghemawat. MapReduce: A Flexible Data Processing Tool. CACM, 53(1):72–77, 2010.
- [12] A. Gates et al. Building a HighLevel Dataflow System on Top of MapReduce: The Pig Experience. PVLDB, 2(2), 2009.
- [13] M. Isard et al. Dryad: Distributed Data-Parallel Programs from Sequential Building Blocks. In *EuroSys*, 2007.
- [14] K. Morton and A. Friesen. KAMD: A Progress Estimator for MapReduce Pipelines. In *ICDE*, 2010.
- [15] C. Olston, B. Reed, U. Srivastava, R. Kumar, and A. Tomkins. Pig Latin: A Not-So-Foreign Language for Data Processing. In *SIGMOD*, 2008.
- [16] A. Pavlo, E. Paulson, A. Rasin, D. J. Abadi, D. J. DeWitt, S. Madden, and M. Stonebraker. A comparison of approaches to large-scale data analysis. In SIGMOD, 2009.
- [17] J. Rao and K. A. Ross. Cache Conscious Indexing for Decision-Support in Main Memory. In VLDB, 1999.
- [18] J. Schad, J. Dittrich, and J.-A. Quiane-Ruiz. Runtime Measurements in the Cloud: Observing, Analyzing, and Reducing Variance. *PVLDB*, 3(1), 2010.
- [19] M. Stonebraker, D. J. Abadi, D. J. DeWitt, S. Madden, E. Paulson, A. Pavlo, and A. Rasin. MapReduce and Parallel DBMSs: Friends or Foes? *CACM*, 53(1), 2010.
- [20] A. Thusoo et al. Hive a warehousing solution over a map-reduce framework. PVLDB, 2(2), 2009.
- [21] P. Yan and P. Larson. Data Reduction Through Early Grouping. In CASCON, 1994.
- [22] C. Yang, C. Yen, C. Tan, and S. Madden. Osprey: Implementing MapReduce-Style Fault Tolerance in a Shared-Nothing Distributed Database. In *ICDE*, 2010.
- [23] H. Yang et al. Map-Reduce-Merge: Simplified Relational Data Processing on Large Clusters. In SIGMOD, 2007.

APPENDIX

A. EXECUTION STRATEGIES IN THE FOUR SYSTEMS

The goal of this section is to show how the four systems to large scale data analysis Parallel DBMS, MapReduce, Hybrid Approach, and our proposal Hadoop++ process a simple analytical task. As an example, consider we want to build an inverted buzzword search index on a paper collection. The input data consists of unstructured text documents each having a distinct *D*ocument *ID* (DID).

A.1 Parallel DBMS

We first have to define appropriate schemas in the PDBMS using SQL. We need schemas for the input table as well for the final output index. An appropriate schema for the input may be Documents(DID: INT, term:VARCHAR) and InvertedIndex(buzzword:VARCHAR, postingList:VARCHAR). Second, we need to load the input text documents, tokenize them and for each term we create an entry (DID,term) in Documents. Third, we call:

SELECT term, buildPostingList(DID) FROM Documents
WHERE isBuzzword(term) GROUP BY term;

This means, we only consider the buzzwords from Documents by probing UDF isBuzzword, group the results on term, and for each term we create a posting list by calling UDF buildPostingList. Though this index creation seems simple in the first place, it usually does not work out of the box. The user also needs to define how to partition large input data sets over the different DBMS nodes. Furthermore, setting up a PDBMS is non-trivial and requires skilled DBAs as also observed in [16]⁸.

In terms of query processing, most shared-nothing systems strive to partition the input data into balanced partitions at data load time. If necessary, indexes are built locally on the data. Building these indexes is possible only because the DBA has *schema and workload knowledge*. Data sets may also be copartitioned to facilitate join processing again exploiting schema knowledge. Additional join indexes may speed up joins in case copartitioning is not possible. At query time queries are simply split into subqueries and distributed to each node to compute a subset of the result on the local nodes. Intermediate results subsets are then sent to one or multiple merge nodes which assemble the complete result set.

A.2 MapReduce

We need to define our map function as follows: map(key *DID*, value *content*) \mapsto [(*buzzword*₁, *DID*), ..., (*buzzword*_n, *DID*)]. This means an input document DID will be mapped to a sequence of *intermediate* output tuples where each intermediate tuple contains a buzzword and the original DID. Non-buzzwords are not output. For each distinct buzzword in the document we generate a separate output tuple. We define reduce as follows: reduce(key *buzzword*, valueset *DIDset*) \mapsto [(*buzzword* \oplus *postinglist*)]. reduce is called once for each distinct buzzword in the set of intermediate tuples. The second parameter DIDset contains a set of DIDs containing that buzzword. Thus, the reduce function simply needs to form a posting list of those DIDs in this case. Note that this is everything one needs to define in order to build the inverted buzzword search index on arbitrarily large input sets. Everything else will be handled by the MapReduce framework.

I terms of task processing, MapReduce operates in three phases. In the first phase (Map Phase), the framework runs a set of *M map* tasks in parallel where each disjoint subset of the input file is assigned to a particular map task. A map task executes a map-call on each input "record" and stores the output locally already partitioned into R output files. This means that in total $R \times M$ files will be generated in this phase. In the second phase (Shuffle Phase), the output of the map tasks is grouped and redistributed. Grouping is defined using a hash function sh defined on the intermediate key. This guarantees that equal keys from different map tasks are assigned to the same reducer task. In the third phase (Reduce Phase), a set of R reduce tasks are run in parallel. Each reduce tasks calls reduce for each distinct intermediate key in its input and the set of associated intermediate values. Each reduce tasks writes its output to a single file. Thus the output to the MapReduce task will be distributed over R files. See [10] for the original proposal. We will discuss the processing strategy of MapReduce in more detail in Section 2.

A.3 Hybrid Approaches

HadoopDB pushes the same SQL query as Parallel DBMS (Section A.1) into local DBMSs in the Map Phase. The local DBMSs in turn compute intermediate results to their local SQL query. Each map task then simply outputs the set of tuples [(*buzzword*₁, *DID*), ..., (*buzzword*_n, *DID*)] reported by each local DBMS. Finally, HadoopDB uses the same reduce function as MapReduce.

A.4 Hadoop++

Hadoop++ operates exactly as MapReduce by passing the same key-value tuples to the map and reduce functions. However, similarly to HadoopDB, Hadoop++ also allows us:

- 1. to perform index accesses whenever a MapReduce job can exploit the use of indexes, and
- 2. to co-partition data so as to allow map tasks to compute joins results locally at query time.

The results of our experiments demonstrate that Hadoop++ can have better performance than HadoopDB. However, in contrast to the latter Hadoop++ does not force users to use SQL and DBMSs.

B. FROM RELATIONAL ALGEBRA TO MAPREDUCE AND BACK

The goal of this section is to show that MapReduce and DBMSs have the same expressiveness. We show that any relational algebra expression can be expressed in MapReduce. Vice versa any MapReduce task may be expressed in extended relational algebra. We extend standard relational algebra by a multimap operator mapping an input item to a set of output items. As a consequence, we conclude that both technologies have the same expressiveness.

This is a formal argument and does *not* imply that plans have to be created *physically* like this. First, we show how to map relational algebra operators to MapReduce (§ B.1 to B.5). Then, we show how to map any MapReduce program to relational algebra (§ B.6).

B.1 Mapping Relational Operators to MapReduce

We assume as inputs two relational input data sets T and S containing items that are termed *records*. The schema of T is denoted $\operatorname{sch}(T) = (a_1, ..., a_{ct})$, $\operatorname{sch}(S) = (b_1, ..., b_{cs})$ respectively where $a_1, ..., a_{ct}$ and $b_1, ..., b_{cs}$ are attributes of any domain. In case no schema is known for the data, the schema simply consists of a single attribute containing the byte content of the item to process. In the remainder of this paper we assume that input data sets are split

⁸Another example for this is the PDBMS Teradata: this company always sets up and configures the system themselves at the customer site to get the performance right.

into records according to the above definition. The subset of attributes in $\operatorname{sch}(T)$ representing the key is named $k_T \subseteq \operatorname{sch}(T)$. The remaining attributes $\operatorname{sch}(T) \setminus k_T$ representing the value are named v_T , hence $\operatorname{sch}(T) = k_T \oplus v_T$. This also holds for *S* and we use v_S and k_S accordingly. Inputs and outputs to relational operators are assumed to be duplicate-free sequences, i.e. duplicates are removed unless specified otherwise (e.g. unionall). map is called for each input record. Key and value are passed as separate parameters and a sequence of intermediate (key, value)-pairs is returned:

 $\max(\text{key } k, \text{value } v) \mapsto [(ik_1, iv_1), \dots, (ik_{m(k,v)}, iv_{m(k,v)})].$

The number of intermediate output records $m(k, v) \ge 0$ may vary for different k and v. Similarly, reduce is called for each distinct intermediate key *ik*. The set of intermediate values *ivs* having that intermediate key is passed to reduce:

 $reduce(key ik, vset ivs) \mapsto [ov_1, .., ov_{r(ik, ivs)}]$

Thus each reduce function produces a sequence of *output* values $ov_1, ..., ov_{r(ik,ivs)}$ Again the number of output values $r(ik, ivs) \ge 0$ may vary for different inputs. In many applications the output contains a single value only, i.e. $r(ik, ivs) = 1 \forall ik, ivs$.

B.2 Unary operators

S

In the following we will show how to express relational algebra operators using MapReduce. We use \mapsto to denote how to map the left-hand side operator to a MapReduce job. The most simple operator is π . It can be expressed in MapReduce as follows: **PROJECTION** (π).

$$\pi_{a_{i_1}\dots a_{i_n}}(T) \mapsto \begin{cases} \max(\operatorname{key} k, \operatorname{value} v) \mapsto [(\operatorname{prj}_{a_{i_1}\dots a_{i_n}}(k \oplus v), 1)] \\ \operatorname{reduce}(\operatorname{key} ik, \operatorname{vset} ivs) \mapsto [(ik)] \end{cases}$$

Here \oplus denotes that two attributes sets are concatenated to a new schema. prj() projects a *single* record to attributes $a_{i_1}, ..., a_{i_n}$. Thus π is realized in map by concatenating the attributes of the key and the value, projecting to the desired attributes, and outputting the resulting records as the intermediate key. As value we output "1". reduce then simply outputs the intermediate key. Recall, that reduce is only called once for each intermediate key. Thus our definition of reduce removes all duplicates. Note that the **RENAME** operator ρ may be defined analogously to π .

The selection operator may be expressed as follows.

$$\begin{aligned} & \text{ELECTION } (\sigma). \\ & \sigma_P(T) \mapsto \begin{cases} \max(\ker k, \text{value } v) \mapsto \begin{cases} [(k \oplus v, 1)] & \text{if } P(k \oplus v), \\ \text{none} & \text{else.} \end{cases} \\ & \text{reduce}(\ker ik, \text{vset } ivs) \mapsto [(ik)] \end{cases} \end{aligned}$$

Here map examines each input record and passes it to the selection predicate *P*. If *P* holds, $[(k \oplus v, 1)]$ is output. Otherwise nothing is output. reduce simply outputs the intermediate key.

GROUPING (Γ). We differentiate between grouping and aggregation. Grouping forms groups of records belonging together. For instance, assume an input *T* with sch(*T*) = {*a*₁, *a*₂} and *T* = {(3, 2), (2, 1), (1, 3), (2, 2), (3, 4), (1, 7)}. If we group *T*, we obtain $\Gamma_{a_1}(T) = \{(3, \{2, 4\}), (1, \{3, 7\}), (2, \{2, 1\})\}$. Only an additional aggregation would transform each group in *a*₂ into a new value. Hence, grouping may be applied without aggregation.

$$\Gamma_{a_1...,a_n}(T) \qquad \mapsto \qquad \begin{cases} \mathsf{map}(\ker k, \operatorname{value} v) \mapsto \\ [(\mathsf{prj}_{a_{i_1}...,a_{i_n}}(k \oplus v), \mathsf{prj}_{\operatorname{sch}(T) \setminus [a_{i_1}...,a_{i_n}]}(k \oplus v))] \\ \mathsf{reduce}(\ker k, \operatorname{vset} ivs) \mapsto [(ik \oplus ivs)] \end{cases}$$

This means map concatenates attributes of the key and the value and projects them to the grouping attributes. These attributes are used as the intermediate key. All remaining attributes form the intermediate value. reduce then outputs a single record for each distinct intermediate key plus the set of values having that key. **AGGREGATION** (γ). Aggregation can be done by applying an aggregation function $agg([iv_1, ..., iv_n]) \mapsto v$ in reduce. If those values were formed by a previous grouping operator, we obtain the desired result:

$$y_{agg}(T) \mapsto \begin{cases} map(key \ k, value \ v) \mapsto [(k, v)] \\ reduce(key \ ik, vset \ ivs) \mapsto [(ik \oplus agg(ivs))] \end{cases}$$

Another alternative is to combine both grouping and aggregation into a single MapReduce task:

$$\gamma_{\text{agg}}\left(\Gamma_{a_{i_{1}},\dots,a_{i_{n}}}(T)\right) \quad \mapsto \quad \begin{cases} \max(\ker k, \operatorname{value} v) \mapsto \\ [(\operatorname{prj}_{a_{i_{1}},\dots,a_{i_{n}}}(k \oplus v), \operatorname{prj}_{\operatorname{sch}(T) \setminus \{a_{i_{1}},\dots,a_{i_{n}}\}}(k \oplus v))] \\ \operatorname{reduce(key ik, vset ivs)} \mapsto [(ik \oplus \operatorname{agg}(ivs))] \end{cases}$$

This means, we simply modify reduce to apply agg() to the output valueset. Note that agg() may be any aggregate including trivial ones such as MIN, MAX, SUM, AVG, and DISTINCT.

B.3 Binary Operators

MapReduce operates on a single input only. This means that a binary operator cannot be modeled by considering two input files. Therefore, in the following we consider the two inputs to be contained in a single file and denote this as T|S. When discussing individual operators we denote this as T|S, i.e., T is processed before S. We use a function input($k \oplus v$) $\mapsto \{T|S\}$ to determine whether $k \oplus v$ belongs to T or S. Technically, this function may be implemented by attaching some metadata bit signaling its input to each record. Recall that the precondition for union, intersect, and difference is $\operatorname{sch}(T) = \operatorname{sch}(S)$.

Union (U). $T \cup S \Rightarrow \gamma_{\text{distinct}} (\Gamma_{\text{sch}(T)}(T|S))$.

This means, we express union as a grouping plus a following duplicate removal on intermediate values. This works as both input sets are already contained in the same input file.

DIFFERENCE (\).				$(map(key k, value v) \mapsto [(k \oplus v, 1)]$
Т	١	S	⇒	$\begin{cases} \text{reduce}(\text{key } ik, \text{vset } ivs) \mapsto \\ \left\{ \begin{bmatrix} (ik) \end{bmatrix} & \text{if } ivs = 1 \land \text{input}(ik) = T, \\ \text{none else.} \end{cases} \end{cases}$

This means, in map we consider all attributes to be intermediate keys. reduce tests whether the size of the intermediate valueset *ivs* contains only a single "1" and *ik* belongs to input T. Only if this holds, we output *ik*. Otherwise nothing is output.

INTERSECTION (\cap). Obviously intersection may be expressed as $T \setminus (T \setminus S)$ resulting in two MapReduce tasks. However, intersection can also be expressed in a single MapReduce job:

$$T \cap S \Longrightarrow \begin{cases} \max(\ker k, \operatorname{value} v) \mapsto [(k \oplus v, 1)] \\ \operatorname{reduce}(\ker k, \operatorname{vset} ivs) \mapsto \\ \left\{ \begin{bmatrix} (ik) \end{bmatrix} & \text{if } |ivs| = 2, \\ \operatorname{none} & \text{else.} \end{cases} \end{cases}$$

This mapping is similar to difference, however we only output a record, if *ivs* contains two "1"s. As both input sets are duplicate free, this may only hold if the record is contained in both input sets. **CRoss Product** (×). Let h_T () be a hash-function defined on the key k_T of sch(T). Let D > 0 be a constant. Then the cross product is defined as $(map(key k, value v)) \rightarrow$

 $T \times S \implies \begin{cases} [(h_T(k) \mod D, k \oplus v)] & \text{if input}(k \oplus v) = T, \\ [(h_T(k) \mod D, k \oplus v)] & \text{if input}(k \oplus v) = S. \end{cases}$ $T = duce(key ik, vset ivs) \mapsto [crossproduct(T_{ik}, S) | T_{ik} = \{iv \mid iv \in ivs \land input(iv) = T\}, \\ S = \{iv \mid iv \in ivs \land input(iv) = S\}]$

Here map creates a disjoint partitioning on input T by assigning each record from T a number in 0, ..., D-1. The records from S are replicated by outputting D intermediate records covering all intermediate keys from 0, ..., D-1. The purpose of this partitioning is to allow for *D* reduce function calls and thus a concurrent execution on different nodes⁹. Inside a reduce call the input set *ivs* is split into two subsets T_{ik} and *S*. On these sets we then compute the cross product using the *local* function crossproduct.

JOIN (\bowtie). Joins may be expressed as $\sigma_{PJ}(T \times S)$ resulting in two MapReduce tasks where one is based on a cross product. Obviously this does not scale for large input sets. We therefore show below a more efficient variant. (map(key k, value v) \mapsto

$$T \bowtie_{PJ(T,S)} S \Longrightarrow \begin{cases} [(\operatorname{prj}_{a_i}(k \oplus v), k \oplus v)] & \text{if input}(k \oplus v) = T, \\ [(\operatorname{prj}_{b_j}(k \oplus v), k \oplus v)] & \text{if input}(k \oplus v) = S. \end{cases}$$

$$\operatorname{reduce}(\operatorname{key} ik, \operatorname{vset} ivs) \mapsto \\ [\operatorname{crossproduct}(T_{ik}, S_{ik}) \mid \\ T_{ik} = \{iv \mid iv \in ivs \land \operatorname{input}(iv) = T\}, \\ S_{ik} = \{iv \mid iv \in ivs \land \operatorname{input}(iv) = S\} \end{bmatrix}$$

This means that map re-partitions both inputs T and S into co-partitions T_{ik} and S_{ik} where the join attributes inside a copartition have the same value. It then suffices to call crossproduct for these copartitions. Note that this is similar to a standard relational sort-merge join in the following way: it has to perform a nested-loop, i.e. cross product, on the records having the same value for their join attribute. Also note that for those cases where the join attribute is skewed in a way that the input becomes too large to fit into main memory, the call to crossproduct may perform a block-based nested-loop join similar to DBMSs.

B.4 Extended Operators

We discuss an additional operator that does not effect the expressiveness of MapReduce but is useful in the following discussion. **SORT**.

		$map(key k, value v) \mapsto$
$\operatorname{sort}_{a_{i_1},\ldots,a_{i_n}}(T)$	⇒	$\left\{ [(\texttt{prj}_{a_{i_1},\dots,a_{i_n}}(k \oplus v),\texttt{prj}_{\texttt{sch}(T) \setminus \{a_{i_1},\dots,a_{i_n}\}}(k \oplus v))] \right.$
		$\left(reduce(key\ ik, vset\ ivs) \mapsto \left[\{ik\} \times ivs \right] \right.$

This mapping rule is somewhat surprising as neither map nor reduce perform an actual sort operation. The correctness of this mapping rule is guaranteed as the MapReduce and Hadoop frameworks preserve interesting orders [10]. Finally, let us stress that all other operators (e.g. division, and outer-joins) may be composed by the above operators.

B.5 Relational DAGs

So far we have considered single operators and provided rules to map them to MapReduce jobs. However, relational algebra expressions typically consist of multiple operators forming a Directed Acyclic Graph (DAG). These DAGs may be mapped to a cascade of MapReduce jobs by applying our rewrite rules recursively. Outputs of subplans are simply considered input files to the next operator. Thus each operator triggers a separate MapReduce job. For instance, $T \bowtie (S \bowtie U)$ is computed by executing a MapReduce job of $\S4$ for S and U and then executing another MapReduce job on the result and T. Obviously these plans are far from optimal and may be improved in several ways. An upcoming paper discusses how to compute multi-way joins [4]. However those joins do not use co-partitioning as Trojan Join. As discussed above this has severe performance penalties. Therefore it would be interesting to extend our Trojan Join to multiway-joins. We will research this idea as part of future work.

B.6 Mapping MapReduce to Relational Algebra

The main idea of MapReduce is to perform an aggregation based on two user-defined functions. The purpose of the first function (map) is to define the items and grouping key, the purpose of the second function (reduce) is to define the aggregation function and the output format. One peculiarity here is that both functions may return a *sequence* of records. To express this we require a special operator that however is straightforward to integrate into an existing relational algebra: a multimap operator.

MULTIMAP OPERATOR. $\operatorname{mmap}_{f}(T) \mapsto T'$. For each input item $t \in T$ this operator applies a function f(t) generating zero, one, or multiple output items. All output items have the same schema $\operatorname{sch}(T')$. Function f takes as its argument the entire tuple t, however the attributes of t may be passed as different arguments.

Using this operator we are able to define the backmapping rule for any MapReduce job as follows:

MAPREDUCE Given an input set *T* and two UDFs, map and reduce, any MapReduce task can be expressed in relational algebra as:

$$4R_{\text{map,reduce}}(T) \Longrightarrow \text{mmap}_{\text{reduce}}(\Gamma_{ik}(\text{mmap}_{\text{map}}(T)))$$

This means, logically any MapReduce job can be expressed as a multimap operator mmap_{map} followed by a grouping on the intermediate key *ik* and a mmap_{map} using reduce. Notice that the main difference of γ and mmap_{reduce} is that the former creates exactly one output value for an input group whereas the latter may create 0, 1, or multiple output values for an input group. Thus, in general mmap_{reduce} *may* aggregate the input value set similarly to γ , but it does not have to.

(3, 3)		(3, 4)				
(2, 1)		(2, 2)				$(1\oplus\{7\}\oplus7)$
(1, 6)	$mmap_{map}$	(1, 7)	Γ_{a_1}	$(2, \{2, 1\})$	$mmap_{reduce}$	$(1\oplus\{7,3\}\oplus10)$
(2,0)	\longrightarrow	(2, 1)	\longrightarrow	$(1, \{7, 3\})$	\longrightarrow	$(3\oplus\{4\}\oplus4)$
(3, 1)		(3, 2)		$(3, \{2, 4\})$		$(3\oplus\{2,4\}\oplus 6)$
(1, 2)		(1,3)				

Figure 9: MapReduce processing in relational algebra

Figure 9 shows an example for an input set *T* having six tuples, sch(*T*) = (a_1, a_2) where $k_T = [a_1]$ and $v_T = [a_2]$. The map function increases all values by one, i.e. map := [k, v + 1]. The results are then grouped (Γ_{a_1}) and fed into reduce which creates all subsets of value sets having a sum greater three, i.e. reduce := $[ik \oplus vset' \oplus$ sum(vset') | $vset' \subseteq vset \land$ sum(vset') > 3]. Each output value is the concatenation of the intermediate key, the subset and its sum. For instance, for tuple (2, {2, 1}) all subsets have a sum smaller or equal three. Thus no output is produced. For (1, {7, 3}) two subsets {7} and {7, 3} have a sum greater than three. Thus two output tuples $(1\oplus{7}\oplus{7})$ and $(1\oplus{7,3}\oplus{10})$ are produced. Similarly for (3, {2, 4}) two output tuples are produced.

C. SQL QUERIES AND MAPREDUCE JOBS

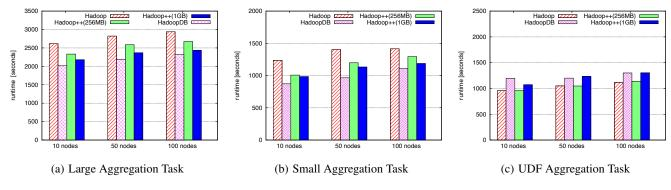
C.1 Selection Task

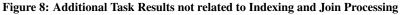
SQL QUERY. HadoopDB performs the selection task by executing this SQL statement:

SELECT pageURL, pageRank FROM Rankings WHERE pageRank>10;

MAPREDUCE JOBS. Hadoop performs the same MapReduce job as in [3]. In contrast to Hadoop, Hadoop++ uses a MapReduce job composed of a single map function receiving only those (*key*, *value*)-pairs whose *pageRank* is above 10. This is because Hadoop++ makes use of the SplitTree index.

⁹Note that h_T is orthogonal to the partitioning function sh (§2). The former hashes records to reduce functions, the latter hashes reduce functions to reduce tasks.





C.2 Join Task

SQL QUERY. HadoopDB pushes the following SQL statement to the local databases. It computes partial aggregates in the local DBMSs and then requires a single reduce task for the final aggregation:

SELECT sourceIP, COUNT(pageRank),

SUM(pageRank), SUM(adRevenue) FROM Rankings AS R, UserVisits AS UV WHERE R.pageURL = UV.destURL AND UV.visitDate BETWEEN Date('2000-01-15') AND Date('2000-01-22') GROUP BY UV.sourceIP;

MAPREDUCE JOBS. While Hadoop uses three MapReduce jobs as explained in [16], Hadoop++ uses a single MapReduce job that implements the co-partitioned join operator explained in §4. This works as follows. First, the selection predicate on *visitDate* is applied and only matching *UserVisits* records are passed to the map function. For *Rankings*, all records are passed to the map function. The map function, in turn, performs the join operation and outputs only those results that satisfy the join predicate. Notice that the map function can perform the join operation locally because data in input splits is composed of co-groups from *Rankings* and *UserVisits*. Then, a combine performs pre-aggregation before shuffling. Finally, a single reduce task performs the final aggregation.

D. SYSTEM SETUP DETAILS

Hadoop. For our experiments, we realized the following changes to the default configuration settings: (1) we stored data into the *Hadoop Distributed File Systems* (HDFS) using 256MB data blocks, (2) we allowed each task tracker to run with a maximum heap size of 1024MB, (3) we increased the sort buffer to 200MB, (4) Hadoop was allowed to reuse the task JVM executor instead of restarting a new process per task, (5) we used 100 concurrent threads for merging intermediate results, (6) we allowed a node to concurrently run two map tasks and a single reduce task, and (7) we set HDFS replication to 1 as done in [3].

Hadoop++ is an improved version of Hadoop that incorporates support for index-scans and co-partitioning as discussed in §3 and §4. We use the same configuration settings as for Hadoop, but we allow it to read data in binary format, except for one of our benchmarks (*UDF task*). A binary record is composed of the data itself and a header containing the lineage of the record and the offset of each attribute.

HadoopDB is a hybrid system combining Hadoop, HBase, and single instance DBMSs, e.g. Postgres, into a system somewhat similar to a PDBMS. We use PostgreSQL 8.4 as local database and increase the memory for shared buffers to 512 MB and the working memory to 1 GB. As in [3], we do not use PostgreSQL's data compression feature, we set data replication to 1 as done in [3].

E. ADDITIONAL BENCHMARK RESULTS

Here we list results for the other tasks defined in the bechmark of [16]. For the grep task, Hadoop++ executes exactly the same code as Hadoop. Therefore runtimes are not effected (and not shown). For the other tasks — even though they are neither related to indexing nor join processing — we still see an improvement of Hadoop++ over Hadoop. We discuss this briefly in the following.

E.1 Large and Small Aggregation Task

These tasks computes the total sum of *adRevenue* grouped by *sourceIP* in *UserVisits*. *Large Aggregation Task* uses all characters of *sourceIP* as grouping key; it computes 2.5 millions groups. In contrast, *Small Aggregation Task* uses the first seven characters of *sourceIP* as grouping key; it computes 2,000 groups.

Figures 8(a) and 8(b) summarize the results for this task. We observe that for both tasks (small and large and aggregation) Hadoop++ outperforms Hadoop because it reads data in binary format and, hence, it can read *sourceIP* and *adRevenue* without reading other attributes. Furthermore, we can observe that Hadoop++ is slower than HadoopDB, because Postgres applies a hash aggregation while Hadoop++ uses a sort-based-aggregation. However, the performance of Hadoop++ and HadoopDB is in the same ballpark even though HadoopDB emulates a non-compressed PDBMS and even though the improvements of Hadoop++ are not related to aggregate computation.

E.2 UDF Aggregation Task

We also consider an aggregation query that parses each HTML document in *Documents*, using a UDF^{10} , which extracts the inlinks and counts the number of unique pages referencing a URL.

When loading HTML documents into HDFS for Hadoop and Hadoop++, we proceed as in [3, 16], i.e. we concatenate several documents into larger ones in order to avoid memory problems with the HDFS' server when dealing with a large number of documents. In contrast, HadoopDB stores each HTML document separately in relation *Documents*.

Figure 8(c) shows results for this task. We see the best variant of Hadoop++ is at least as good or better than HadoopDB. This is because Hadoop++ processes concatenated HTML documents as described above. Compared to Hadoop, Hadoop++(256MB) has similar performance. However, overall, neither HadoopDB nor Hadoop++ can improve over the Hadoop for this particular task.

¹⁰Not to be confused with the ten UDFs provided by Hadoop as explained above.